

Features

- Input Voltage 90~305V AC
- Built in Active PFC Function
- Forced air cooling by build-in DC fan
- Approved to UKCA, CE
- Safety Approved to IEC 62368-1 BS EN/EN 62368-1
- Efficiency up to 91.5%
- Protection: OLP, OVP, OTP SCP
- 3 Years Warranty











Ideal Power's 56YEP500-xy-RS 500W Enclosed AC/DC Power Supply (PSU) Series is certified to UKCA, CE & IEC 62368-1/BS EN62368-1/EN 62368-1 Standards and complies with the relevant Efficiency Regulations. These are primarily used in ITE, Audio & Video Industries and customised solutions are available upon request.

Models							
Part number	DC Voltage	Rated Current (max.)	Rated Power	Average Efficiency	Ripple & Noise	Max Capacitive Load	Voltage ADJ Range
56YEP500-5-RS	5V	90A	450W	84%	150mVp-p	45000uF	4.5~5.5V
56YEP500-12-RS	12V	41.7A	500.4W	88%	150mVp-p	40000uF	10~13.2V
56YEP500-15-RS	15V	33.4A	501W	88%	150mVp-p	10000uF	13.5~18V
56YEP500-24-RS	24V	21A	504W	89%	150mVp-p	6000uF	20~26.4V
56YEP500-27-RS	27V	18.6A	502W	89.5%	150mVp-p	6000uF	26~30V
56YEP500-36-RS	36V	14A	504W	90%	180mVp-p	3000uF	32.4~39.6V
56YEP500-48-RS	48V	10.5A	504W	90.5%	240mVp-p	1800uF	41~56V
56YEP500-60-RS	60V	8.4A	504W	91.5%	300mVp-p	1800uF	56~64V

Input Specifications		
		_
Rated Voltage Range	100-277VAC/127-430VDC	
AC Voltage Range	90-305VAC/127-430VDC	
Frequency Range	50/60Hz	
AC Current	5.3A/115VAC 2.65A/230VAC	
Inrush Current	Cold Start 40A/200us at 230VAC 50Hz	Cold Start 20A/200us at 115VAC 50Hz
Leakage Current	<2mA/240VAC	
Power Factor(Typ.)	>0.95/230VAC at full load >0.98/115VAC	at full load



Output Specifications

Setup, Rise, Hold up	1.5s,80ms,18ms/230VAC(at full load)	3.0s,80ms,14ms/115VAC(at full load)
Voltage Tolerance	<u>+</u> 2.0	
Line Regulation	<u>+</u> 0.5%	
Load Regulation	<u>+</u> 1.0% 5/7.5/12/13.5/15 v	<u>+</u> 0.5% 24/27/36/48/60 v

Protection	
Over Load	105~130%Rated Output Power
Over Load	Constant current limiting recovers automatically after fault condition is removed.
Short Circuit	Hiccup mode, recovers automatically after fault condition is removed.
Over Voltage	115~135%Rated Output Voltage
over remage	Shut down o/p voltage, re-power on to recover.
Over Temperature	Shut down o/p voltage, recovers automatically after temperature goes down.

Environmental Characteristics

Working TEMP.	-30 ~ +70°C(Please refer to "Derating Curve" section)
Working Humidity	20 ~ 95%RH Non-condensing
Storage TEMP. Humidity	-40 ~ +85°C,10 ~ 95%RH Non-condensing
TEMP. Coefficient	$0\pm03\%/(0\sim50^{\circ}\text{C})$ on load output
Vibration	Component: 10 ~ 500Hz, 2G 10min./1cycle, 60min. each along X, Y, Z axes
Safety Protection	Class I
Over Voltage Category	OVC III / According to EN62368-1;altitude up to 2000 meters

Safety & EMC

Safety Standards	BS EN/EN62368-1
Withstand Voltage	I/P-O/P:3KVAC/1min I/P-FG:2KVAC/1min O/P-FG:0.5KVAC/1min
Isolation Resistance	I/P-O/P:100M Ohms / 500VDC / 25°C/ 70% RH
EMC EMISSION	BS EN/EN55032 (CISPR32) Class B, BS EN/EN61000-3-2 Class A,BS EN/EN61000-3-3
EMC IMMUNITY	BS EN/EN61000-4-11 Criteria B, BS EN/EN61000-4-2,3,4,5,6,8 Criteria A

	4	ı.		
U	ш	n	e	r

Packing	1.3kg/pcs; 54 x 30 x 24 cm; 9pcs/carton
Dimension (LxWxH)	230 x 127 x 40.5 mm
MTBF	176.8Khrs min. MIL-HDBK-217F(25°C)
Housing material	Aluminium / steel
Connection Method	Input & Output , Screw connection
Terminal	Input 3 pins / Output 6 pins
Wire	Input 22-12AWG / 0.3246-2.05mm ² Output 22-10AWG / 0.3246-4mm ²
Stripping length	Input 5-6mm, output 3-4mm
Tightening torque	Input 1.47Nm, output 1.47Nm

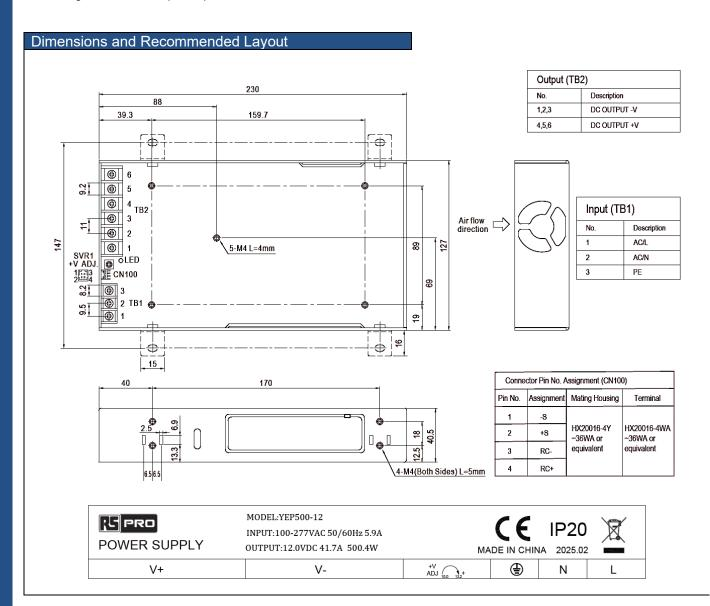
Notes:

1.All parameters NOT specially mentioned are measured at 115/230VAC input, rated load and 25°C of ambient temperature. 2.Ripple&noise are measured at 20MHz of bandwidth by using a 12" twisted pair-wire terminated with a 0.1uf & 47uf parallel capacitor.

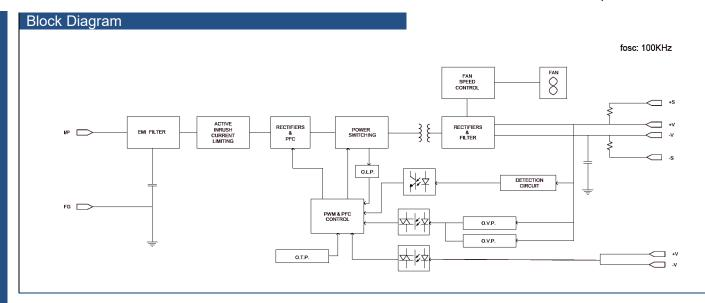


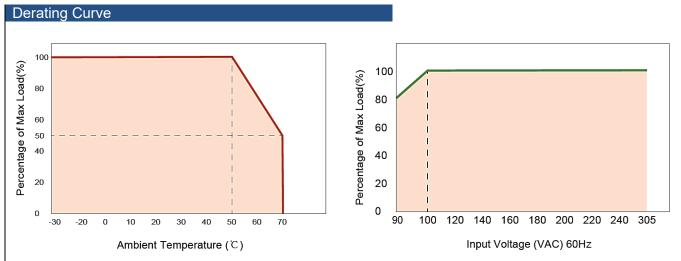
56YEP500xy-RS AC-DC PSU Series Up to 500 Watts

- 3. The power supply is considered a component which will be installed into a final equipment. The final equipment must be reconfirmed that it still meets EMC directives.
- 4.Derating may be needed under low input voltages. Please check the derating curve for more details.
- 5.Strongly recommended that external output capacitance should not exceed 10000uF(Only for the models with output voltage 5/12V)
- 6. The ambient temperature derating of 3.5 °C/1000m with fanless models and of 5 °C/1000m with fan models for operating altitude higher than 2000m(6500ft).









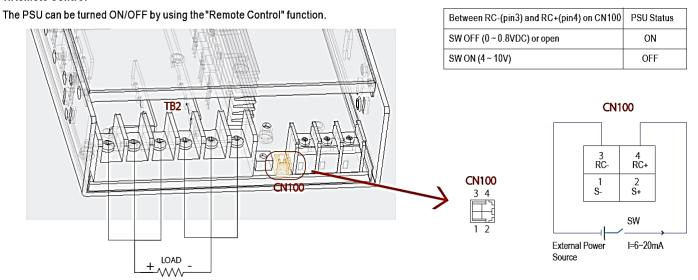
Function Description of CN100

Pin No	Function	Description
1	-S	Negative sensing. The -S signal should be connected to the negative terminal of the load. The -S and +S leads should be twisted in pair to minimise noise pick-up effect. The maximum line drop compensation is
2	+S	Positive sensing. The +S signal should be connected to the positive terminal of the load. The +S and -S leads should be twisted in pair to minimize noise pick-up effect. The maximum line drop compensation is
3	RC-	Return for RC+ signal input.
4	RC+	Turns the output on and off by electrical or dry contact between pin 4 (RC+) and pin 3 (RC-). 0~0.8VDC or open: Power ON, 4~10VDC: Power OFF.



56YEP500xy-RS AC-DC PSU Series Up to 500 Watts

1.Remote Control



2.Remote Sense

The remote sensing compensates voltage drop on the load wiring up to 0.3V

